

Exploring different composite definitions of responders and non-responders to biologic treatment for severe asthma (FULL BEAM response) Exploring Definitions and Predictors of Severe Asthma Clinical Remission Post-Biologic in Adults (FULL BEAM remission)

# **ISAR FULL BEAM**



Perez-de-Llano, L. et al., Am J Respir Crit Care Med 2024, https://doi.org/10.1164/rccm.202311-2192OC Scelo, G. et al., J Allergy Clin Immunol Pract. 2024 May 19:S2213-2198(24)00530-0. doi: 10.1016/j.jaip.2024.05.016.

#### **Aims and Methods**

#### Rationale

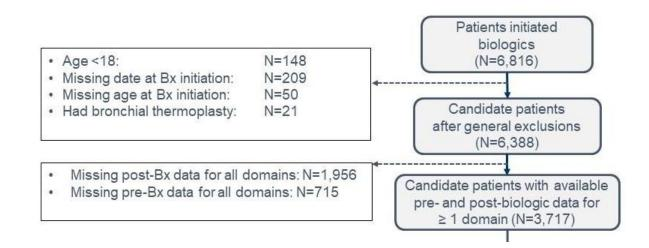
There is little agreement on definitions of real-world responders to biologic treatments for asthma and the concept of remission in severe asthma remains to be explored.

#### Objective

To explore composite definitions of response and remission in adults with severe asthma.

#### Methods

- Longitudinal cohort study across 22 countries participating in ISAR from May 2017 to January 2023
- Quantification of individual and composite definitions of response and remission at one year post-treatment using four asthma domains: exacerbation rate, asthma control, long-term oral corticosteroid (LTOCS) dose, and lung function
- Comparison of patient characteristics between response and non-response groups, and between remission and non-remission group



#### bx: biologics Perez-de-Llano, L. et al., Am J Respir Crit Care Med 2024, https://doi.org/10.1164/rccm.202311-2192OC Scelo, G. et al., J Allergy Clin Immunol Pract. 2024 May 19:S2213-2198(24)00530-0. doi: 10.1016/j.jaip.2024.05.016.

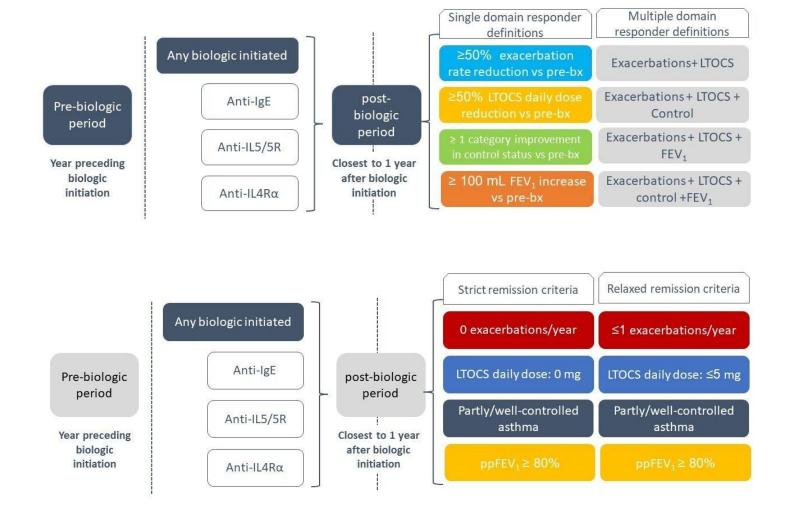


### **Response and remission definitions**

### Response

Minimum impairment pre-biologic:

- Exacerbations: ≥2/year, and/or
- LTOCS: use in past year, and/or
- Asthma control: uncontrolled or partly controlled, and/or
- Lung function: <80% predicted FEV1



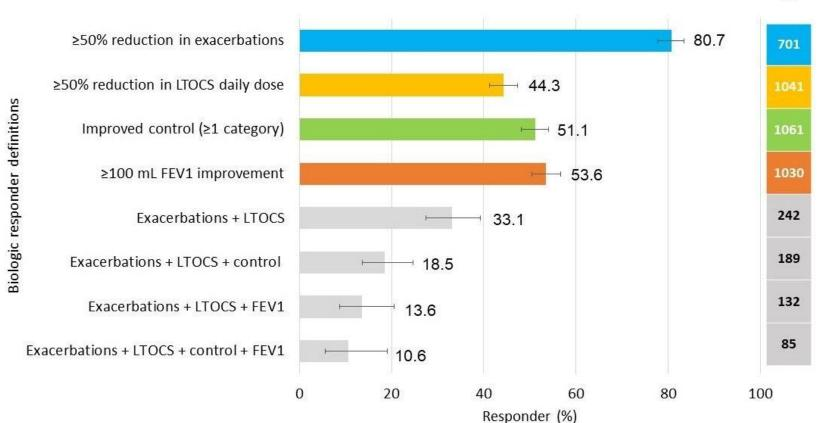
· Remission

(No minimum impairment)

LTOCS: Long-term Oral Corticosteroids, ppFEV1: percent predicted forced expiratory volume in 1 second, anti-IgE: Anti-Immunoglobulin E, Anti-IL5: Anti-Interleukin 5, Anti-IL4Ra: Anti-Interleukin4Ra

Perez-de-Llano, L. et al., Am J Respir Crit Care Med 2024, https://doi.org/10.1164/rccm.202311-2192OC Scelo, G. et al., J Allergy Clin Immunol Pract. 2024 May 19:S2213-2198(24)00530-0. doi: 10.1016/j.jaip.2024.05.016.

## Spectrum of biologic responders, ranging from 11-80% depending upon type and number of domains used to define response



LTOCS: Long-term Oral Corticosteroids, FEV1: forced expiratory volume in 1 second.

Scelo, G. et al., J Allergy Clin Immunol Pract. 2024 May 19:S2213-2198(24)00530-0. doi: 10.1016/j.jaip.2024.05.016.



**IS** 

Ν



### Patient and clinical characteristics associated with response

Pre-biologic characteristics	Trend or significant positive association with Exacerbation responders	Trend or significant positive association with LTOCS responder	Trend or significant positive association with Asthma control responder	Trend or significant positive association with Lung function responder
Responder domains	Higher exacerbation rate*	Lower exacerbation rate*	Lower exacerbation rate*	
	Lower LTOCS daily dose*	Higher LTOCS daily dose*	Lower LTOCS daily dose*	Lower LTOCS daily dose*
			Worse asthma control	
			Better lung function*	Worse lung function*
Biomarkers		Higher BEC*	Higher BEC*	Higher BEC*
				Higher FeNO*
Asthma metrics				Older asthma onset*
				Shorter asthma duration*
BMI		Lower BMI*	Lower BMI*	Lower BMI
Treatment	No theophylline	No theophylline*	No theophylline*	No theophylline*
		Sleep apnea*	No sleep apnea*	
	No osteoporosis			No osteoporosis*
Comorbidity profile		CRS*	CRS*	CRS*
		AR*	AR	AR
			NP*	NP*
	AD	AD*		

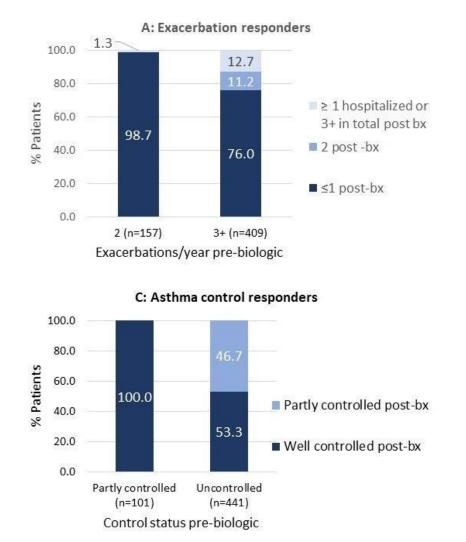
\* p<0.05

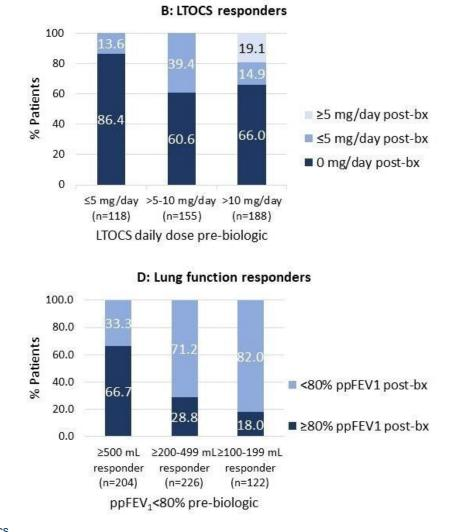
LTOCS: Long-term Oral Corticosteroids, BMI: Body Mass Index, AD: Atopic Dermatitis, AR: Allergic Rhinitis, CRS: Chronic Rhinosinusitis, BEC: Blood Eosinophil Count, NP: Nasal Polyps, FeNO: Fractional Exhaled Nitric Oxide

Scelo, G. et al., J Allergy Clin Immunol Pract. 2024 May 19:S2213-2198(24)00530-0. doi: 10.1016/j.jaip.2024.05.016.



#### ISAR Residual impairments in responders by pre-biologic levels of impairment

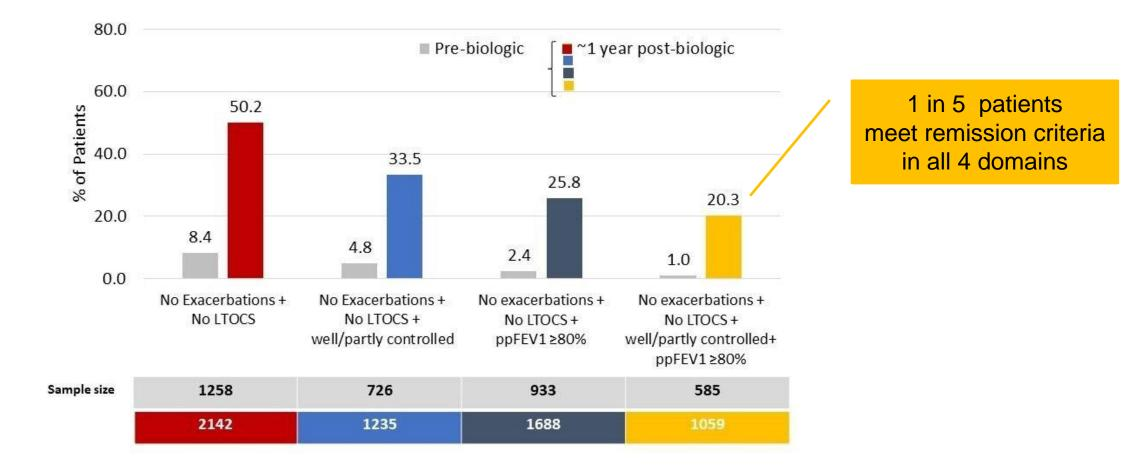




LTOCS: Long-term Oral Corticosteroids, ppFEV1: percent predicted forced expiratory volume in 1 second, bx: biologics Scelo, G. et al., J Allergy Clin Immunol Pract. 2024 May 19:S2213-2198(24)00530-0. doi: 10.1016/j.jaip.2024.05.016.



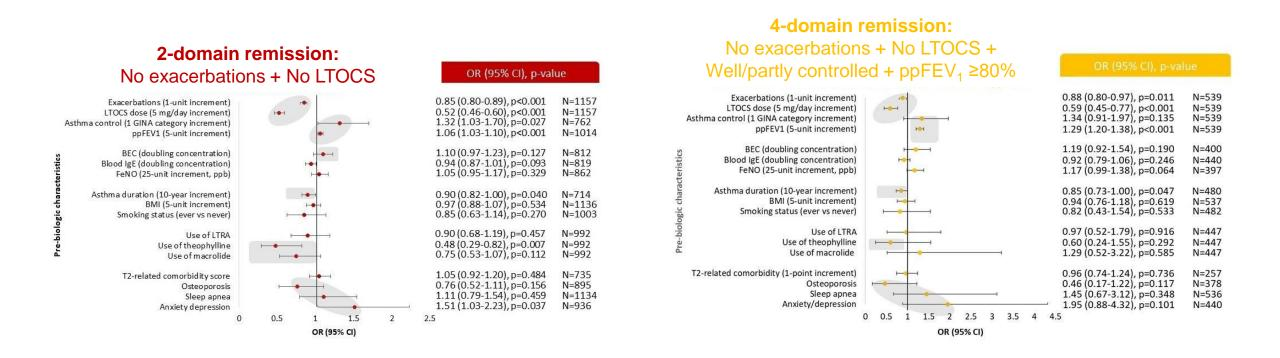
### **Proportion of patients in remission by different definitions**



LTOCS: Long-term Oral Corticosteroids, ppFEV1: percent predicted forced expiratory volume in 1 second Perez-de-Llano, L. et al., Am J Respir Crit Care Med 2024, <u>https://doi.org/10.1164/rccm.202311-2192OC</u>



Patients with less severe disease and shorter duration of asthma pre- ISAR biologic have a better chance of achieving clinical remission post-biologic



LTOCS: Long-term Oral Corticosteroids, ppFEV1: percent predicted forced expiratory volume in 1 second, GINA: Global Initiave for Asthma, BMI: Body Mass Index, T2: Type 2, BEC: Blood Eosinophil Count, NP: Nasal Polyps, FeNO: Fractional Exhaled Nitric Oxide, IgE: Immunoglobulin E, LTRA: Leukotriene Receptor Antagonist



Perez-de-Llano, L. et al., Am J Respir Crit Care Med 2024, https://doi.org/10.1164/rccm.202311-2192OC





Large proportion of responders (80% of patients reduced exacerbations by at least 50%), however residual impairment observed in responders



Responses and their predictors vary according to the outcome assessed



Greater pre-biologic impairment is associated with a better response for all outcomes assessed. However, a shorter asthma duration is associated only with a better lung function response



Flexible interpretation to biologic response is needed, considering the degree of prebiologic impairment and identification of characteristics (such as asthma duration) that can affect the response, to formulate a personalized likelihood of response

LTOCS: Long-Term Oral Cortocosteroids, ppFEV1: percent predicted Forced Expiratory Volume in 1 second Scelo, G. et al., J Allergy Clin Immunol Pract. 2024 May 19:S2213-2198(24)00530-0. doi: 10.1016/j.jaip.2024.05.016.



Greater chance of remission if less severe impairment and shorter asthma duration at initiation of biologics



Only 20% of patients reached the strictest remission definition (no exacerbation, no LTOCS, well/partly controlled, and ppFEV1 >=80%)



Patients with less severe disease and shorter duration of asthma pre-biologic-initiation had a better chance of achieving remission post-biologic The odds of achieving 4-domain remission decreased by 15% for every additional 10-years asthma duration



These results highlight the need to consider earlier intervention with biologics for patients with severe asthma prior to significant and irreversible lung function impairment



Since remission is more likely to occur if targeted earlier in the asthma life cycle, a paradigm shift away from targeting response in those with more severe asthma, towards the promotion of remission in those with less severe disease but at risk of developing severe asthma is needed

LTOCS: Long-Term Oral Corticosteroids, ppFEV1: percent predicted Forced Expiratory Volume in 1 second Perez-de-Llano, L. et al., Am J Respir Crit Care Med 2024, <u>https://doi.org/10.1164/rccm.202311-2192OC</u>